TOSHIBA Intelligent Power Device Silicon Monolithic Power MOS Integrated Circuit

# **TPD2007F**

Low-Side Power Switch Array (8 Channels) for Motors, Solenoids, and Lamp Drivers

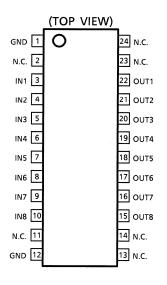
The TPD2007F is an 8-channel low-side switch array. The IC has a vertical MOSFET output which can be directly driven from a CMOS or TTL logic circuit (e.g., an MPU). It offers overcurrent and overtemperature protection functions.

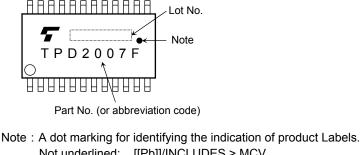
### Features

- 8-channel low-side switch array incorporating an N-channel power MOSFET (1.4Ω max)
- Can directly drive a power load from a microprocessor.
- Built-in protection against overtemperature and overcurrent
- 8-channel access enables space-saving design.
- High operating voltage: 40 V
- Low on-resistance:  $1.4 \Omega \max @V_{IN} = 5 V$ ,  $I_D = 0.5 A$  (per channel)
- Supports parallel operation.
- Built-in active clamp circuit
- Supplied in an SSOP-24 package (300 mil) in embossed taping.

### **Pin Assignment**

#### Marking

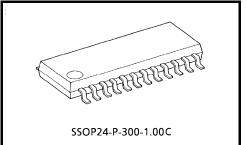




Not underlined: [[Pb]]/INCLUDES > MCV Underlined: [[G]]/RoHS COMPATIBLE or [[G]]/RoHS [[Pb]]

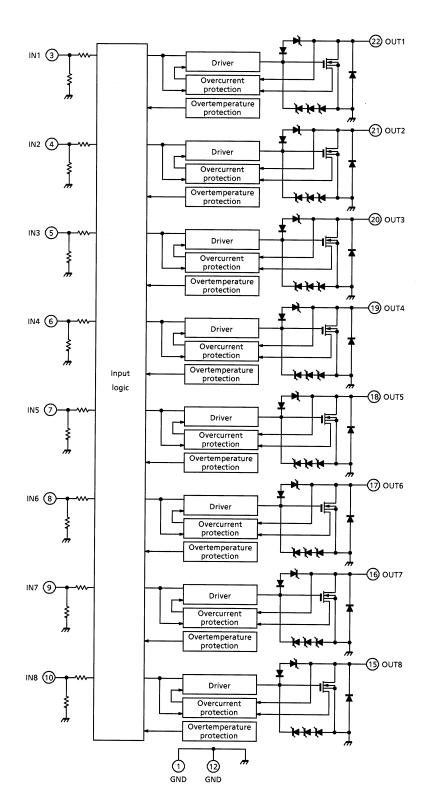
Please contact your TOSHIBA sales representative for details as to environmental matters such as the RoHS compatibility of Product. The RoHS is Directive 2011/65/EU of the European Parliament and of the Council of 8 June 2011 on the restriction of the use of certain hazardous substances in electrical and electronic equipment.

This product has a MOS structure and is sensitive to electrostatic discharge. When handling this product, ensure that the environment is protected against electrostatic discharge.



Weight: 0.29 g (typ.)

### **Block Diagram**

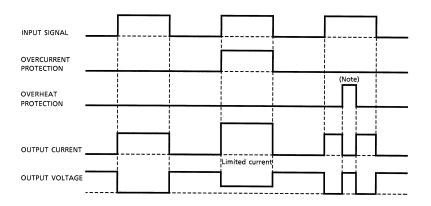


# <u>TOSHIBA</u>

# **Pin Description**

Pin No.	Symbol	Description
1	GND	GND pin; in common with the pin no.12 internally.
2	N.C.	_
3	IN1	Control input pin for channel 1 and built-in pull-down resistor (300 k $\Omega$ typ.)
4	IN2	Control input pin for channel 2 and built-in pull-down resistor (300 k $\Omega$ typ.)
5	IN3	Control input pin for channel 3 and built-in pull-down resistor (300 k $\Omega$ typ.)
6	IN4	Control input pin for channel 4 and built-in pull-down resistor (300 k $\Omega$ typ.)
7	IN5	Control input pin for channel 5 and built-in pull-down resistor (300 k $\Omega$ typ.)
8	IN6	Control input pin for channel 6 and built-in pull-down resistor (300 k $\Omega$ typ.)
9	IN7	Control input pin for channel 7 and built-in pull-down resistor (300 k $\Omega$ typ.)
10	IN8	Control input pin for channel 8 and built-in pull-down resistor (300 k $\Omega$ typ.)
11	N.C.	_
12	GND	GND pin; in common with the pin no.1 internally.
13	N.C.	_
14	N.C.	—
15	OUT8	Output pin for channel 8
16	OUT7	Output pin for channel 7
17	OUT6	Output pin for channel 6
18	OUT5	Output pin for channel 5
19	OUT4	Output pin for channel 4
20	OUT3	Output pin for channel 3
21	OUT2	Output pin for channel 2
22	OUT1	Output pin for channel 1
23	N.C.	_
24	N.C.	_

# **Timing Chart**



Note: The overheating detector circuits feature hysteresis. After overheating is detected, normal operation is restored only when the junction temperature falls by the hysteresis amount (10°C typ.) in relation to the overheating detection temperature.

# **Truth Table**

Input Signal	Output Signal	State		
L	Н	Normal		
Н	L	Normai		
L	Н	Overcurrent protection		
Н	Internally limited			
L	Н	Overtemperature protection		
Н	Н			

# Absolute Maximum Ratings (Ta = 25°C)

Characteristic	Symbol	Rating	Unit	
Drain-source voltage	V <sub>DSS</sub>	40	V	
Input voltage	V <sub>IN</sub>	-0.5 ~ 7	V	
Output current	ID	Internally Limited	А	
Power dissipation	Рт	0.8	W	
(operating all channels, ta = 25°C)	Γļ	1.2 (Note)		
Single pulse avalanche energy	E <sub>AS</sub>	10	mJ	
Operating temperature	T <sub>opr</sub>	-40 ~ 85	°C	
Junction temperature	Тј	150	°C	
Storage temperature	T <sub>stg</sub>	<b>−</b> 55 ~ 150	°C	

Note: Using continuously under heavy loads (e.g. the application of high temperature/current/voltage and the significant change in temperature, etc.) may cause this product to decrease in the reliability significantly even if the operating conditions (i.e. operating temperature/current/voltage, etc.) are within the absolute maximum ratings and the operating ranges.

Please design the appropriate reliability upon reviewing the Toshiba Semiconductor Reliability Handbook ("Handling Precautions"/Derating Concept and Methods) and individual reliability data (i.e. reliability test report and estimated failure rate, etc).

# **Thermal Characteristics**

Characteristic	Symbol	Rating	Unit	
Thermal resistance junction to	<b>SD</b>	156.3	°C / W	
ambient (operating all channels, ta = 25°c)	ΣR <sub>th (j-a)</sub>	104.2 (Note)		

Note: 60 mm × 60 mm × 1.6 mm when mounted on a glass epoxy PCB (DC)

#### Electrical Characteristics (Unless otherwise specified, T<sub>i</sub> = 25°C)

Characteristic		Symbol	Test Circuit	Test Condition	Min	Тур.	Max	Unit	
Drain-source clamp voltage		V (BR) DSS	_	I <sub>D</sub> = 10 mA, V <sub>IN</sub> = 0 V	40	_	_	V	
Input voltage		V <sub>th</sub>	_	V <sub>DS</sub> = 24 V, I <sub>DS</sub> = 1 mA	0.8	_	2.0	V	
Input current		١ <sub>IL</sub>	_	V <sub>IN</sub> = 0 V	-10	_	10		
		IIН	_	V <sub>IN</sub> = 5 V	-	140	300	μA	
On resistance		R <sub>DS(ON)</sub>	_	V <sub>IN</sub> = 5 V, I <sub>O =</sub> 0.5 A	-	1.0	1.4	Ω	
Off current		IDSS	_	V <sub>DS</sub> = 40V	-	_	100	μA	
Overcurrent protection		I <sub>S(1)</sub>	-	$V_{DS}$ = 12 V, $V_{IN}$ = 5 V, R <sub>L</sub> = 3 $\Omega$	1	2	3	A	
		I <sub>S(2)</sub>	_	$V_{DS}$ = 30 V, $V_{IN}$ = 5 V, R <sub>L</sub> = 3Ω	0.7	_	2		
Overtemperature	Temperature	TSD	_	V <sub>IN</sub> = 5 V	_	160	—	°C	
Protection	Hysteresis	ΔTSD	_	_	_	10	—		
Switching time		ton	1	V <sub>DD</sub> = 12 V, R <sub>L</sub> = 24Ω, V <sub>IN</sub> = 0 V / 5 V	_	10	50	μs	
		tOFF	1		_	10	50		
Operating input voltage protection circuit		V <sub>IN(P)</sub>	_	_	3.9	_	6.0	V	
Drain-source diode forward voltage		V <sub>DSF</sub>	_	IF = 1 A, V <sub>IN</sub> = 0 V	_	—	1.6	V	

#### **Description of Protector Circuit**

#### (1) **Overtemperature Protection**

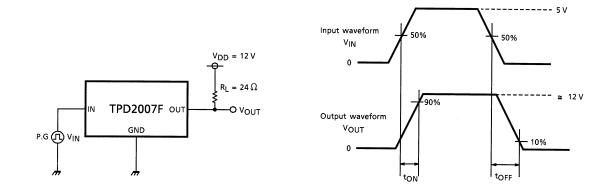
• The overheating detector circuits feature hysteresis. After overheating is detected, normal operation is restored only when the junction temperature falls by the hysteresis amount (10°C typ.) in relation to the overheating detection temperature.

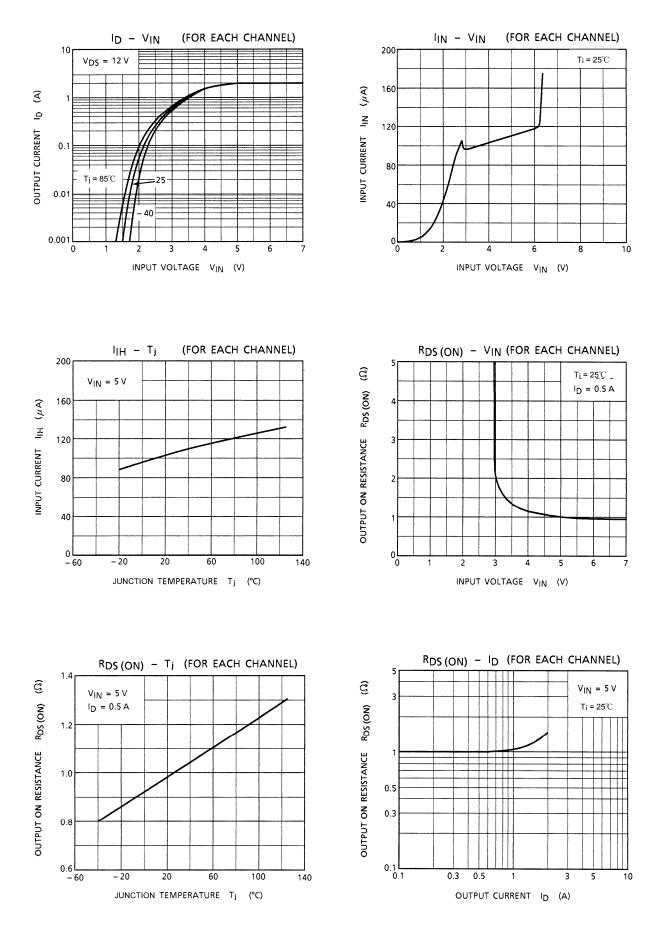
#### (2) Overcurrent Protection

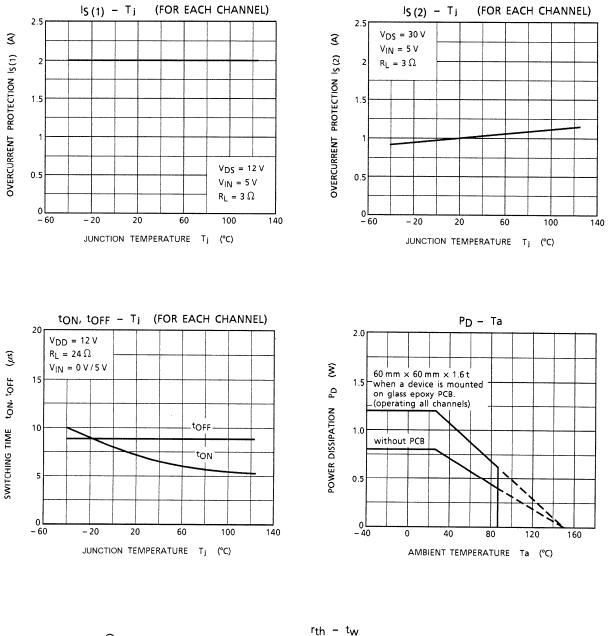
• When overcurrent is detected, the overcurrent limiter function limits the output current. Normal operation is restored when the load current drops below the overcurrent detection value.

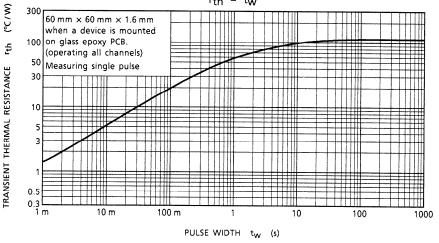
#### **Test Circuit**

#### **Switching Time**







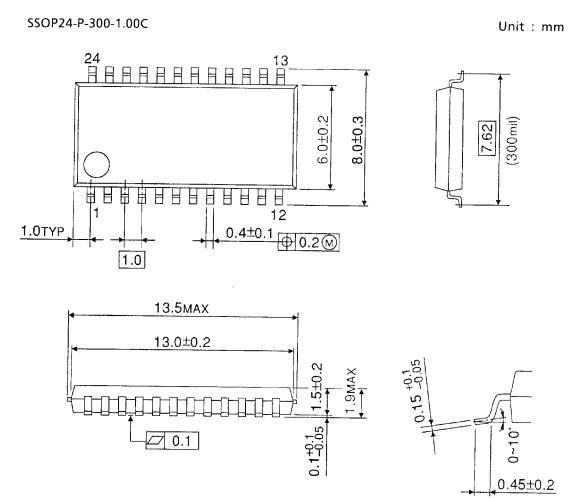


# **Moisture-Proof Packing**

After the pack is opened, the devices should be used within 48 hours and in a 30°C, 60% RH environment. Embossed-tape packing cannot be baked. Devices so packed must be within their allowable time limits after unpacking, as specified on the packing.

Standard tape packing quantity: 2000 devices / reel (EL1)

# Package Dimensions



Weight: 0.29 g (typ.)

# **RESTRICTIONS ON PRODUCT USE**

- Toshiba Corporation, and its subsidiaries and affiliates (collectively "TOSHIBA"), reserve the right to make changes to the information in this document, and related hardware, software and systems (collectively "Product") without notice.
- This document and any information herein may not be reproduced without prior written permission from TOSHIBA. Even with TOSHIBA's written permission, reproduction is permissible only if reproduction is without alteration/omission.
- Though TOSHIBA works continually to improve Product's quality and reliability, Product can malfunction or fail. Customers are responsible for complying with safety standards and for providing adequate designs and safeguards for their hardware, software and systems which minimize risk and avoid situations in which a malfunction or failure of Product could cause loss of human life, bodily injury or damage to property, including data loss or corruption. Before customers use the Product, create designs including the Product, or incorporate the Product into their own applications, customers must also refer to and comply with (a) the latest versions of all relevant TOSHIBA information, including without limitation, this document, the specifications, the data sheets and application notes for Product and the precautions and conditions set forth in the "TOSHIBA Semiconductor Reliability Handbook" and (b) the instructions for the application with which the Product will be used with or for. Customers are solely responsible for all aspects of their own product design or applications, including but not limited to (a) determining the appropriateness of the use of this Product in such design or applications; (b) evaluating and determining the applicability of any information contained in this document, or in charts, diagrams, programs, algorithms, sample application circuits, or any other referenced documents; and (c) validating all operating parameters for such designs and applications. TOSHIBA ASSUMES NO LIABILITY FOR CUSTOMERS' PRODUCT DESIGN OR APPLICATIONS.
- PRODUCT IS NEITHER INTENDED NOR WARRANTED FOR USE IN EQUIPMENTS OR SYSTEMS THAT REQUIRE EXTRAORDINARILY HIGH LEVELS OF QUALITY AND/OR RELIABILITY, AND/OR A MALFUNCTION OR FAILURE OF WHICH MAY CAUSE LOSS OF HUMAN LIFE, BODILY INJURY, SERIOUS PROPERTY DAMAGE AND/OR SERIOUS PUBLIC IMPACT ("UNINTENDED USE"). Except for specific applications as expressly stated in this document, Unintended Use includes, without limitation, equipment used in nuclear facilities, equipment used in the aerospace industry, medical equipment, equipment used for automobiles, trains, ships and other transportation, traffic signaling equipment, equipment used to control combustions or explosions, safety devices, elevators and escalators, devices related to electric power, and equipment used in finance-related fields. IF YOU USE PRODUCT FOR UNINTENDED USE, TOSHIBA ASSUMES NO LIABILITY FOR PRODUCT. For details, please contact your TOSHIBA sales representative.
- Do not disassemble, analyze, reverse-engineer, alter, modify, translate or copy Product, whether in whole or in part.
- Product shall not be used for or incorporated into any products or systems whose manufacture, use, or sale is prohibited under any
  applicable laws or regulations.
- The information contained herein is presented only as guidance for Product use. No responsibility is assumed by TOSHIBA for any infringement of patents or any other intellectual property rights of third parties that may result from the use of Product. No license to any intellectual property right is granted by this document, whether express or implied, by estoppel or otherwise.
- ABSENT A WRITTEN SIGNED AGREEMENT, EXCEPT AS PROVIDED IN THE RELEVANT TERMS AND CONDITIONS OF SALE FOR PRODUCT, AND TO THE MAXIMUM EXTENT ALLOWABLE BY LAW, TOSHIBA (1) ASSUMES NO LIABILITY WHATSOEVER, INCLUDING WITHOUT LIMITATION, INDIRECT, CONSEQUENTIAL, SPECIAL, OR INCIDENTAL DAMAGES OR LOSS, INCLUDING WITHOUT LIMITATION, LOSS OF PROFITS, LOSS OF OPPORTUNITIES, BUSINESS INTERRUPTION AND LOSS OF DATA, AND (2) DISCLAIMS ANY AND ALL EXPRESS OR IMPLIED WARRANTIES AND CONDITIONS RELATED TO SALE, USE OF PRODUCT, OR INFORMATION, INCLUDING WARRANTIES OR CONDITIONS OF MERCHANTABILITY, FITNESS FOR A PARTICULAR PURPOSE, ACCURACY OF INFORMATION, OR NONINFRINGEMENT.
- Do not use or otherwise make available Product or related software or technology for any military purposes, including without
  limitation, for the design, development, use, stockpiling or manufacturing of nuclear, chemical, or biological weapons or missile
  technology products (mass destruction weapons). Product and related software and technology may be controlled under the
  applicable export laws and regulations including, without limitation, the Japanese Foreign Exchange and Foreign Trade Law and the
  U.S. Export Administration Regulations. Export and re-export of Product or related software or technology are strictly prohibited
  except in compliance with all applicable export laws and regulations.
- Please contact your TOSHIBA sales representative for details as to environmental matters such as the RoHS compatibility of Product. Please use Product in compliance with all applicable laws and regulations that regulate the inclusion or use of controlled substances, including without limitation, the EU RoHS Directive. TOSHIBA ASSUMES NO LIABILITY FOR DAMAGES OR LOSSES OCCURRING AS A RESULT OF NONCOMPLIANCE WITH APPLICABLE LAWS AND REGULATIONS.