

# **Power PCB Relay RT1 Inrush**

- 1 pole 16A, 1 form C (CO) or 1 form A (NO) contact
- For inrush peak currents up to 80A
- Mono- or bistable coil
- 5kV/10mm coil-contact
- **■** Reinforced insulation
- Ambient temperature 85°C

Typical applications
Domestic appliances, heating control, lighting control



F0177-C



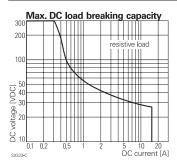
Approvals
VDE REGNr. 6106, UL E214025, cCSAus 14385
Technical data of approved types on request

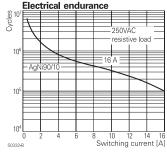
Contact Data	
Contact arrangement	1 form C (CO) or 1 form A (NO)
Rated voltage	250VAC
Max. switching voltage	400VAC
Rated current	16A
Limiting continuous current	16A, UL: 20A (K-version)
Limiting making current,	
max. 4s, df 10%	30A
max. 20ms (incandescent lamps), RT3	33L version 80A
Breaking capacity max.	4000VA
Contact material	AgNi90/10, AgSnO
Frequency of operation, with/without loa	ad 360/72000h <sup>-1</sup>
Operate/release time max., DC coil	9/6ms
Operate/Reset time max., bistable version	on 10/10ms
Bounce time max., form A/form B	3/6ms

Contact	ratings		
Type	Contact	Load	Cycles
<b>IEC 6181</b>	0		
RT33L	A (NO)	16A, 250VAC resistive, 85°C	$50x10^3$
RT33K	A (NO)	16A, 250VAC resistive, 85°C	30x10 <sup>3</sup>
<b>UL 508</b>			
RT33K	A (NO)	20A, 277VAC general purpose, 40°C	$10x10^3$
RT33L	A (NO)	16A, 250VAC resistive, 85°C	$50x10^3$
RT33L	A (NO)	1000W Tungsten, 120VAC, 60 Hz, 40°C	6x10 <sup>3</sup>
RT33L	A (NO)	1000W standard ballast,	
		120VAC, 60 Hz, 40°C	6x10 <sup>3</sup>

Mechanical endurance monostable version bistable version

>30x106 operations >5x106 operations



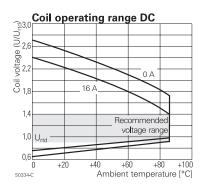


Coil Data, DC coil	
Coil voltage range	5 to 110VDC
Operative range, IEC 61810	2
Coil insulation system according UL	class F

Coil vers	sions, DC co	il			
Coil	Rated	Operate	Release	Coil	Rated coil
code	voltage	voltage	voltage	resistance	power
	VDC	VDC	VDC	$\Omega \pm 10\%^{1)}$	mW
005	5	3.5	0.5	62	403
006	6	4.2	0.6	90	400
012	12	8.4	1.2	360	400
024	24	16.8	2.4	1440	400
048	48	33.6	4.8	5520	417
060	60	42.0	6.0	8570 <sup>1)</sup>	420

1) Coil resistance ±12%

All figures are given for coil without pre-energization, at ambient temperature  $+23^{\circ}$ C. Other coil voltages on request.



Coil Data, bistable coils	1 coil	2 coils
Magnetic system	polariz	zed, bistable
Coil voltage range	5 to	o 24VDC
Operative range, IEC 61810		2
Limiting voltage, % of rated coil voltage	age 120%	150%
Min./Max. energization duration	30ms/1min a	t <10% duty factor
Coil insulation system according UL	(	class F



# Power PCB Relay RT1 Inrush (Continued)

Coil	Data	(continued)	١

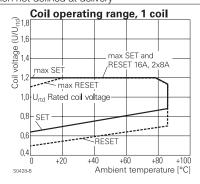
Coll versions, distable coll				
Coil	Rated	Set		
codo	voltago	voltago		

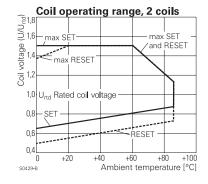
Coil	Rated	Set	Reset	Coil	Rated coil
code	voltage	voltage	voltage	resistance	power
	VDC	VDC	VDC	Ω±10%	mW
bistable	, 1 coil				
A05	5	3.5	2.8	62	403
A06	6	4.2	3.3	90	400
A12	12	8.4	6.6	360	400
A24	24	16.8	13.2	1440	400
bistable, 2 coils					
F05	5	3.5	2.8	42	595
F06	6	4.2	3.3	55	655
F12	12	8.4	6.6	240	600
F24	24	16.8	13.2	886	650

All figures are given for coil without pre-energization, at ambient temperature +23°C. Other coil voltages on request.

### Bistable coils - operation

Version	1 (	coil		2 coil:	S	
Coil terminals	A1	A2	A1	АЗ	A2	
Operate	+	-		+	-	
Reset	-	+	-	+		
Contact position not defined at delivery						





Insulation Data		
Initial dielectric strength		
between open contacts	$1000V_{rms}$	
between contact and coil	5000V <sub>rms</sub>	
Clearance/creepage		
between contact and coil	≥10/10mm	
Material group of insulation parts	IIIa	
Tracking index of relay base	PTI 250V	

## **Other Data**

Material compliance: EU RoHS/ELV, China RoHS, REACH, Halogen content refer to the Product Compliance Support Center at www.te.com/customersupport/rohssupportcenter

Ambient temperature	-40 to 85°C
Category of environmental protection	
IEC 61810	RTII - flux proof
Vibration resistance (functional),	·
form A/form B contact, 30 to 500Hz	20/5g
Shock resistance (destructive)	100g
Terminal type	PCB-THT, plug-in <sup>2)</sup>
Weight	14g
Resistance to soldering heat THT	
IEC 60068-2-20	270°C/10s
Packaging/unit	tube/20 pcs., box/500 pcs.

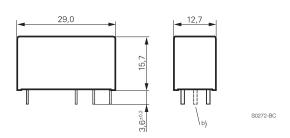
2) socket available for 1 coil version only, see Accessories

#### **Accessories**

Accessories Industrial Power Relay RT<sup>2)</sup> For details see datasheet Socket available for 1 coil version only.

NOTE: indicated contact ratings and electrical endurance data for direct wiring of relays (according IEC 61810-1); for relays mounted on sockets deratings may apply.

## **Dimensions**





# Power PCB Relay RT1 Inrush (Continued)

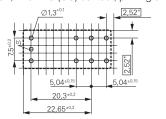
S0163-BE

S0163-BF

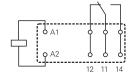
### PCB layout / terminal assignment

Bottom view on solder pins

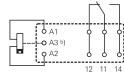
16A, 1 form C (CO) contact, pinning 5mm



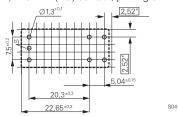
monostable version



bistable version a)



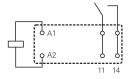


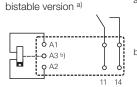


monostable version

S0418-CM

S0418-CN



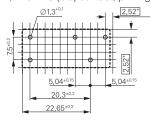


a) Indicated contact position during or after coil energization with reset voltage.

b) for 2 coil version only

S0163DPS



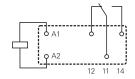


monostable version. 1 form C (CO)

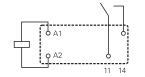
2 12A, pinning 5mm, flux proof

3 1 form A (NO) contact

L AgSnO<sub>2</sub>



monostable version, 1 form A (NO)



\*) With the recommended PCB hole sizes a grid pattern from 2.5mm to 2.54mm can be used.

### Product code structure

Typical product code RT



3 3 1

012

Power PCB Relay RT1 Inrush Version

Type

16A, pinning 5mm, flux proof

Contact configuration 1

1 form C (CO) contact **Contact material** 

AgNi 90/10 Coil

Coil code: please refer to coil versions table

Typical product code	•••		-	012	
<b>D</b> 16A, pinning 5r	nm, sea	iled			

Product code	Version	Contact material	Coil version	Coil	Part number
RT31L012	1 form C (CO)	AgSnO <sub>2</sub>	Monostable	12VDC	7-1393239-3
RT31L024	16A, pinning 5mm			24VDC	7-1393239-5
RT31L048	flux proof			48VDC	7-1393239-6
RT33K012	1 form A (NO)	AgNi 90/10		12VDC	2-1393240-3
RT33K024	16A, pinning 5mm			24VDC	2-1393240-4
RT33KF12	flux proof		Bistable 2 coils	12VDC	1-1415540-1
RT33L012		AgSnO <sub>2</sub>	Monostable		3-1393240-3
RT33L024				24VDC	3-1393240-5
RT33LA12			Bistable 1 coil	12VDC	2-1393240-7
RT33LA24				24VDC	3-1415379-1
RTD1L012	1 form C (CO) 16A, pinning 5mm sealed	AgSnO2	Monostable	12VDC	5-1393238-6