## **Push Button Switches**



Bulgin's broad line of pushbutton switches are available in various sizes and configurations. This includes a variety of illumination and terminal options as well as several with high inductive power ratings suitable for motor driven applications. These switches can be found in many markets including home appliances, commercial, medical, audio and security.

- Miniature, round and rectangular push button switches available
- Ratings up to 16A, 250V ac 12(12)A 250V ac rating also available
- Latching and momentary actions
- Choice of actuators (custom option also available)
- Square and Round Mounting Styles



# Push Button

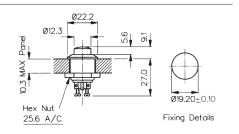


## Front Panel Mounting



MP0012/Col

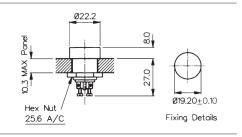
- 22mm diameter
- Prominent Button
- 0 S.P. Push to Make
- $\bigcirc$ Screw Terminals
- Brass, Chrome Plated Body, Glass Filled Nylon Button



Front Panel Mounting



- MP0012/1/Col
- 22mm diameter
- 0 Recessed Button
- S.P. Push to Make
- **Screw Terminals**
- Brass, Chrome Plated Body, Glass Filled Nylon Button

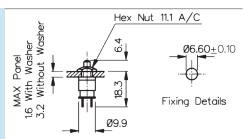


Rear Panel Mounting



MP0016

- $\bigcirc$ S.P. Push to Make
- 0 Solder Tags
- 1A, 28Vac/dc
- Brass Nickel Plated Body, Glass Filled Nylon Button



Specifications	MP0012/Colour	MP0012/1/Colour	MP0016/Colour
Terminations:	Screw Terminals	Screw Terminals	Solder Tags
Switching:	S.P. Push to Make Slow Momentary Action	S.P. Push to Make Slow Momentary Action	S.P. Push to Make Slow Momentary Action
Max. Rating:	0.25A. 250Vac, 1A. 110Vac, 2A. 12Vac/dc	0.25A. 250Vac, 1A. 110Vac, 2A. 12Vac/dc	1A 28Vac/dc (non-inductive)
Contact Resistance:	<15mΩ	<15mΩ	<15mΩ
Insulation Resistance:	$>10^4 \text{ M}\Omega$	$>10^4 M\Omega$	$>10^4 \mathrm{M}\Omega$
Dielectric Strength:	>2.5kVac	>2.5kVac	>2.0kVac
Operating Temp. Range:	-20°C to +85°C	–20°C to +85°C	–20°C to +85°C
Operation Pressure (typ):	9.18 newtons	9.18 newtons	6.22 newtons
Materials Moulding: Body:	Glass Filled Nylon Brass, Brass, Chrome Plated	Glass Filled Nylon Brass, Brass, Chrome Plated	Glass Filled Nylon Brass, Brass, Chrome Plated
Contacts/Terms:	Brass, Silver Plated	Brass, Silver Plated	Brass, Silver Plated
Variant	Button Colour: Standard - Black, /RD (Red)	Button Colour: Standard - Black, /RD (Red)	Button Colour: Standard - Black, /RD (Red)
RoHS	Compliant	Compliant	Compliant

## Switches

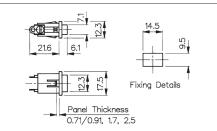
# **Push Button**



#### Front Panel Mounting



- S.P. Push to Make
- Solder Tags
- Nylon Body & Button



## Switch Contact Operation

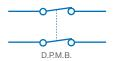






S.P.C.O.





Specifications	MP0022/Coloui
----------------	---------------

Terminations: Solder Tags

Switching: S.P. Push to Make

Slow Momentary Action

Max. Rating: 0.25A. 250Vac, 0.5A. 110Vac,

1A. 0.1 to 28Vac/dc

Contact Resistance:  $<15m\Omega$  Insulation Resistance:  $>10^4~M\Omega$  Dielectric Strength: >2.5 kVac

Operating Temp. Range: -20°C to +70°C

Sealing:

Materials

Moulding: Nylo

Tags: Brass, Silver Plated

Body: Nylon

Contacts/Terms: Brass, Silver Plated

Variant Button Colours: Standard - Black,

/WH (White) and /RD (Red). /TERM - (Screw terminals)

RoHS Compliant

# 8300 Series Push Button

8(8)A 250Vac & 12(12)A 250Vac





#### **Key Features**

- Miniature push button
- SA Inductive current rating
- Ratings up to 12(12)A, 250V ac (H suffix)
- O Illuminated and nonillumi-
- O Single and double pole
- Latching and momentary
- Slotted actuator for custom buttons

- Industry standard panel cutout
- O BioCote antimicrobial option
- O Panel cut out: 19.3 x 12.9

#### **Approvals and specifications**

16(4)A 250Vac T85, 1E4 (10,000 Operations) 12(12)A 250Vac T105, 1E4 (10,000 Operations) 8(8)A 250Vac T105, 5E4 (50,000 Operations) 6(6)A 250Vac T125, 5E4 (50,000 Operations)

**%1 8** 8350, 8351, 8353, 8354 12A 250Vac DP, 250Vac 1hp, 125Vac 1/2hp

> 8300, 8301, 8303, 8304 13A 250Vac SP, 250Vac 1hp, 125Vac 1/2hp

UL 85°C, file E45221, CSA file LR10990

In house test:

10(10)A 250Vac-Indicative rating only

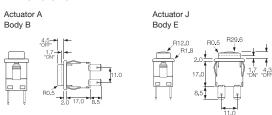
BioCote antimicrobial additive. Independently verified to ISO22196:2007.

3mm contact gap.

Terminal	Function	Actuator	Body Code	Body Colour
C	1 2 Approvals & ratings vary with function 3 Single pole switches use terminals 1 & 2 (& 3)		Panel cut-out ** Bezel	
6.3 x 0.8	8300 Single Pole ON - OFF	A Standard actuator	B Standard body	<b>B</b> Black
	8301 Single Pole ON - OFF (momentary ON)	H Slotted for custom caps	12.9	<b>W</b> White
A.8 x 0.8	8303 Single Pole ON - OFF With Light	Stots for snap-in buttons  C Square actuator	Softline style body with radiused bezel	
	8304 Single Pole ON - OFF (momentary ON) with light	E	Cut-outs must be punched in the direction of insertion	
<b>K</b>	8350 Double pole ON - OFF	Radiused actuator	Dimensions for snap-in fixing Panel thickness Dimension X	
□	8351 Double pole ON - OFF (momentary ON)	F Small round actuator	0.75-1.24 19.1/19.2 1.25-1.99 19.3/19.4 2.00-3.00 19.7/19.8 X and V PCB terminals.	
т	8353 Double pole ON - OFF With light	J Smooth curved actuator	Additional durinty terminals may be supplied for extra support.	
2.6	8354 Double pole ON - OFF (momentary ON) with light	M		
x v	8355 Single pole ON - OFF			
4.5 \$\frac{1}{2}\frac{1}{7}\frac{1}{3}\frac{1}{10}\frac{1}{3}\frac{1}{10}\frac{1}{3}\frac{1}{10}\frac{1}{3}\frac{1}{10}\frac{1}{3}\frac{1}{10}\frac{1}{3}\frac{1}{10}\frac{1}{3}\frac{1}{10}\frac{1}{3}\frac{1}{10}\frac{1}{3}\frac{1}{3}\frac{1}{10}\frac{1}{3}\frac{1}{3}\frac{1}{10}\frac{1}{3}\frac{1}{3}\frac{1}{10}\frac{1}{3}\frac{1}{3}\frac{1}{3}\frac{1}{10}\frac{1}{3}\frac	Isolated light - switched c, E & M actuators only  8356 Single pole ON - OFF Isolated light - unswitched	Large round actuator		



## **Dimensions**



## **Examples**







⊞ H8353JE - - -⊞ T8353JE - - -



⊞ H8353EB - - -⊞ T8353EB - - -



ਚ H8353CB - - -ਚ T8353CB - - -

Actuator Colour	Lamp Voltage	Legend	Legend Colour	Options	Biocote
LIT					
<b>A</b> Amber	_ None			H 12(12)A 250Vac switch rating	B Biocote
C	2			Finish Matt finish standard except on J and D actuators which are gloss	
Clear	125V Neon			Colour Call sales for custom colours A full range is available for large orders	
<b>G</b> Green	3 250V Neon			Legend printing Select from the examples or call sales for custom legends.	
R Red	<b>7</b> 12V			Special buttons Some of the many options are shown	
Red	Filament 8			Call sales for the full range L167 Protective cover	
UNLIT	24V Filament				
В					
Black				Snaps on to switch bodies fitted with "A" or "J" style actuators, this reduces panel thickness by 0.8mm	
R Red					
				BioCote Antimicrobial Additive  Moulded components have antimicrobial properties using BioCote silver ion	
W White				technology.	

# 8200 Series Push Button

8(8)A 250Vac & 12(12)A 250Vac





#### **Key Features**

- O Miniature push button
- 8A Inductive current rating
- Ratings up to 12(12)A, 250V ac (H suffix)
- Without button
- O Sub panel mount
- O Push on, solder or PCB terminals
- Latching and momentary

## **Approvals and specifications**

16(4)A 250Vac T85, 1E4 (10,000 Operations)
 12(12)A 250Vac T105, 1E4 (10,000 Operations)
 8(8)A 250Vac T105, 5E4 (50,000 Operations)
 6(6)A 250Vac T125, 5E4 (50,000 Operations)

12A 250Vac 250Vac 1hp, 125Vac 1/2hp \$\mathbb{\text{UL}} \& \text{S5°C}, file E45221, CSA file LR10990}

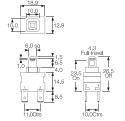
3mm contact gap.

Terminal	Function	Actuator	Body Code
C	Approvals & ratings vary with function Single pole switches use terminals 1 & 2 (& 3)	A Standard actuator for snap-on custom adaptors	A Standard body
6.3 x 0.8  A  (-7.6)	Single Pole ON - OFF	B Flat top actuator	See dimensioned drawings for details  C  As standard body but with side support peg for use with M PCB terminals
4.8 x 0.8 As "H" but right angle 4.8 x 0.8	8201 Single Pole ON - OFF (momentary ON)	Curved top actuator    3.0	X and V PCB terminals.  Additional durreny terminals may be supplied for extra support.
Z.8 x 0.8  V 2.6 1 7.0 1 74.3 3.7.0 1 74.3 Dual pin PCB	8250 Double Pole ON - OFF	Using a Hinged Actuator	
Solder (Call sales for mounting dims)  X  4.5  7.0  POB 0.8 Sq	8251 Double Pole ON - OFF		
· de out en	(momentary ON)		

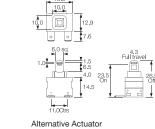


## **Dimensions**

'A' body with 'H' 4.8 terminals

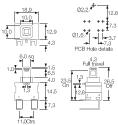


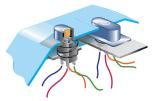
Example of possible mounting styles

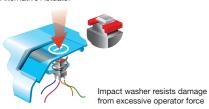


'A' body with 'A' right angle 4.8 terminals

'C' body with 'M' right angle PCB terminals







## **Examples**



C8250AA - - - with impact washer M1226



X8201AA - - -



₩ K8200AA - - -



A8200AA - - -



□M8200AC - - -



Example of M8200AC

# 7000 Series Push Button

16A 250Vac





## **Key Features**

- Round and rectangular push button switches
- Ratings up to 16A, 250V ac
- Latching and momentary
- Illuminated & non-illuminated
- O Matching indicators
- O Low profile version
- Panel cut outs: 25.0 dia 27.2 x 22.3

## **Approvals and specifications**

16(4)A 250Vac T125 8(8)A 250Vac T85

**N** UL CSA 16A Non Ind, 250Vac 1hp, 125Vac 1/2hp UL 65°C, file no. E45221, CSA file no. LR10990

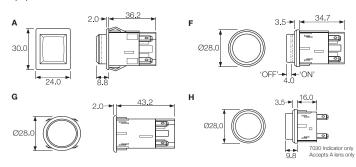
3mm contact gap.

	25.0 dia 27.2 x 22	3	
Terminal	Function	Actuator	<b>Body Code</b>
C  (6.3 x 0.8)  H  (9.1)  (4.8 x 0.8)	7000 Single Pole ON - OFF 7001 Single Pole (momentary) ON - OFF 7004 Single Pole (with light) ON - OFF 7050 Double Pole ON - OFF 7051 Double Pole on - OFF 7051 Double Pole on - OFF 7053 Double Pole with light ON - OFF 7054 Double pole (momentary ON - OFF 7054 Double pole (momentary ON - OFF 7054 Double pole (momentary ON - OFF 7056 Total	A Round actuator shown in F body  A Round actuator - medium shown in F body  C Round actuator - long shown in F body  D Round actuator - sub panel mount  S Rectangular actuator Shown in "A" body N/A for 7030  19.5  8.8	Panel cut-outs  FHG  Body types fit either cut-out  25.0/25.2  A  27.2  27.3  22.3/22.4  Cut-outs must be punched in the direction of insertion



#### **Dimensions**

Panel thickness: A - 0.8 - 2.5mm F, G, H - 0.8 - 5.0mm



## **Examples**









☐ C7053AG - - -

☐ C7000AF - - - ☐ C7003AF - - - ☐ C7050SA - - -

Body Colour	Actuator Colour	Lamp Voltage	Legend	Legend Colour	Options
	LIT				Finish Matt finish is standard on bodies.
В	Α				Gloss finish is standard on actuators.
Black	Amber	None			Colour Call sales for custom colours. A full range is available for large orders.
W	С	2			Locand minting
White	Clear	125V Neon			Legend printing A wide range is available or call sales for custom legends.
	G	3			Lamp voltage Call sales for details of available voltages.
	Green	250V Neon			
	R Red	<b>7</b> 12V Filament			Weatherproof housing (E) Additional housing which fits round body switches with an oversize housing with a clear silicone cover designed to IP65. Mounting hole dia: 38.0mm
		riiamem			
		8			
	UNLIT	24V Filament			
	B Black				
	R Red				
	W				
	White				
	WINTE				

# 0911 Push Button Switches 0.5A 250Vac





## **Key Features**

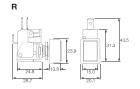
- Snap action switches
- Ratings up to 16A, 250Vac
- O Round and rectangular buttons

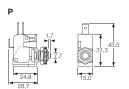
## **Approvals and specifications**

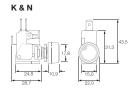
**%** 16A 125/250Vac 3/4hp T85 50E3 125V 1/2 HP, 250V 3/4 HP, 0.4A 125Vdc, 0.2A 250Vdc

Approvals apply to switch mechanism only. μ contact gap.

#### **Dimensions**







Terminal	Function	Actuator	<b>Body Code</b>	Options
12.0	0911 (momentary) ON - ON	R Rectangular bezel P Short	Panel Cut-out Panel thickness Both nuts 2.5mm No backnut 4.0mm	Call factory for custom colours
		K with satin chrome bezel		
		N with nylon bezel		

# 0916 - 0920 Push Button Switches









## **Key Features**

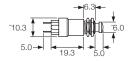
- Self wiping contacts
- O Slow make & break
- Momentary action
- Choice of switch circuits
- Choice of actuators

## **Approvals and specifications**

In house test: 0.5A 250Vac T85 — Indicative rating only

#### **Dimensions**

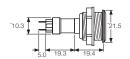
Dimensions (mm) Nylon S and L actuators





Neck thread - 40 TPI Whit. Actuator travel - 2.5 max

Stainless steel V actuator (IP66)



Neck thread - 26 TPI Whit. Actuator travel - 2.5 max

Terminal	Function	Actuator	Body Code	Options
<b>T</b> 3.3 0 1 5.0 1.2 Solder	O916  Black base SP ON - OFF (momentary)  O917 50V only  Brown base SP ON - OFF (momentary 1 side)  O918  White base SP ON - OFF (momentary OFF)  O919  Black base DP ON - OFF (momentary 1 side)  O920  White base DP ON - OFF (momentary 1 side)	S Small Actuator  L Large Actuator  V Vandal Resistant IP66 Flattop Stainless Steel	Panel Cut-out (L & S Actuators)  Panel thickness Both nuts - 2.5mm No Backnut - 4.0  Panel Cut-out (Stainles Steel V Actuator) Panel thickness - 8.0mm	Finish Gloss finish for L and S actuators.  Colour Call sales for custom colours. A full range is available for large orders.