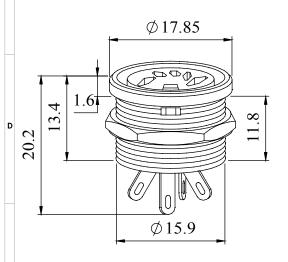
A range of professional chassis mounting sockets, designed for panel mounting via a single hexagonal turned brass nut. These sockets incorporate an anti-rotational

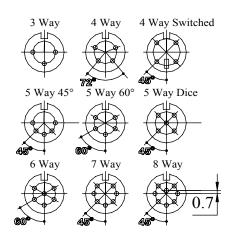
locating spigot, and mate with all standard lockable plugs.

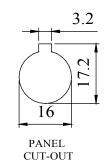
	Nickel Plated
Moulding	Lexan 500R
Contacts	Brass Silver Plated
Nut	Brass Nickel Plated
Electrical	
Rated Voltage	34 V a.c. or d.c.
Current Rating	2.A
Test Voltage	500 V r.m.s.
Insulation Resistance	103 MΩ min at 100 V d.c
Contact Resistance	10 mΩ max
Capacitance (mated)	3pF
Climatic	
Climatic category	25/070/21
Temperature Range	-25°C to +70°C
Damp heat, steady state	21 days

Brass

## Dimensions







Materials Housing

Type	Deltron No
3 Way	650-0300
4 Way	650-0400
4 Way Switched	650-0410
5 Way 45°	650-0500
5 Way 60°	650-0510
5 Way Dice	650-0520
6 Way	650-0600
7 Way	650-0700
8 Way	650-0800

RoHS 2002/95/EC Compliant

Tel No. +44(0)1724 273200 Website www.dem-uk.com

PROPRETARY AND CONFIDENTIAL

THE INFORMATION CONTRANED IN
AIPHA 3 MANUFACTURING.

ANY REPRODUCTION IN PART OR
AIPHA 3 MANUFACTURING S PRO

DELITRON Components

PROPRIETARY AND CONFIDENTIAL

THE INFORMATION CONTAINED IN THIS DRAWING IS THE SOLE PROPERTY OF

ALPHA 3 MANUFACTURING.

ANY REPRODUCTION IN PART OR AS A WHOLE WITHOUT THE WRITTEN PERMISSION O

ING IS PROHIBITED.

DEM Manufacturing, Deltron Emcon House
Harareaves Way Sawciliffe Ind. Park

UNLESS OTHERWISE SPECIFIED:
DIMENSIONS ARE IN MILLIMETRES
LINEAR TOLERANCE:
NO DECIMAL PLACE: 20.5mm
1 DECIMAL PLACE: 20.125mm
2 DECIMAL PLACE: 20.125mm

ANGULAR TOLERANCE: ±1°

FINISH PROFESSIONAL CIRCULAR CHASSIS SOCKET BLACK
IF IN DOUBT ASK DO NOT SCALE DRAWING

MATERIAL SEE NOTE

DEBURR AND BREAK
SHARP EDGES

DRAWN BY
APPROVED BY
THIRD ANGLE PROJECTION
SHEET 1 OF 1

SCALE 1:1

TE

A4

GENERAL SPECIFICATION
650 SERIES
CHASSIS SOCKET

650 SERIES

06 Release