POSC15100A series

15V / 1A Wall mounted type AC/DC adaptor



Features:

• Universal AC input / Full range

ً∆ 🔍 🗆 (€

• ErP step II / CEC level VI compliance

• MTBF > 100.000 h

• Protections: Overload / Short circuit / Over Voltage

⊝—€—⊕

CONSTANT VOLTAGE



MODEL	POSC15100A		
OUTPUT			
Rated Voltage	15V		
Rated Current	1A		
Current Range	0÷1A		
Rated Power	15W		
Line Regulation	± 5%		
Load Regulation	± 5%		
Tolerance [3]	± 10%		
Ripple & Noise (max.) [2]	200mV _{P-P}		
RiseTime [4]	100ms / 230VAC at 10% to 90% load		
Hold up Time (typ.)	3ms / 230VAC at full load		

INPUT	
Voltage Range	90 ÷ 264VAC
Frequency Range	47 ÷ 63Hz
Efiiciency (typ.)	84.13% - Input115/230Vac / Average(25%+50%+75%+100%)/4
AC Current (typ.)	0.4A / 230VAC
No load Power Consumption (max.)	<0.10W

PROTECTIONS		
Overload	1.1A-1.8A	
	Auto-recovery.	
Short Circuit	Type: hiccup mode, auto-recovery.	
Over Voltage	Type: auto-recovery.	

POSC15100A series

15V / 1A Wall mounted type AC/DC adaptor



WORKING ENVIRONMENT	
Working Temperature	-5°C ÷ 40°C
Working Humidity	5 ÷ 95% RH non-condensing
Storage Temperature and Humidity	-40°C ÷ 85°C, 5 ÷ 90% RH non-condensing

SAFETY and EMC REGULATIONS

Compliance to EN 62368		
IN/OUT: 3.6kVAC		
IN/OUT: 50MΩ/500VDC/25°C/70%		
Compliance to EN55032		
Compliance to EN61000-4-2, -3, -4, -5		
Compliance to EN61000-3-3; EN61000-3-2		

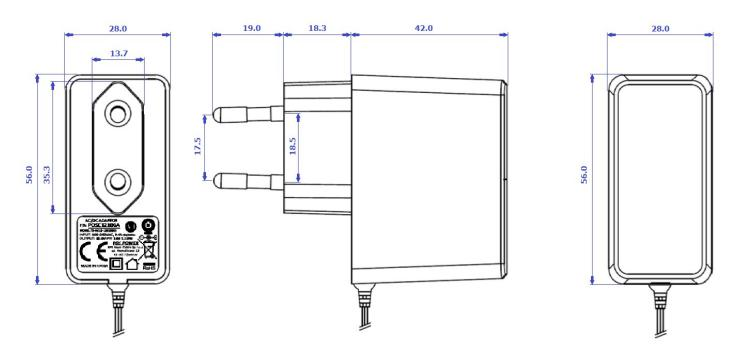
OTHERS

DC wire and plug

Wire: 24AWG*2C, length = 1500mm 67g / 56.0 x 28.0 x 42.0mm (L x W x H) Plug: 2.1/5.5mm

Net Weight / Dimensions

MECHANICAL SPECIFICATION

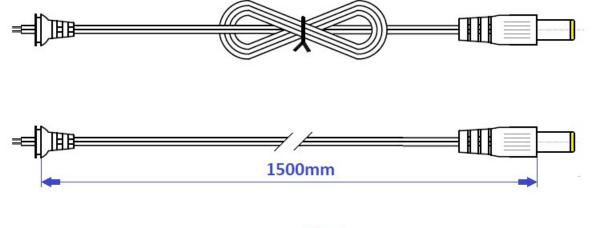


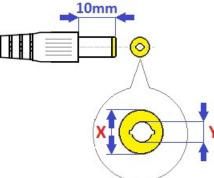
POSC15100A series

15V / 1A Wall mounted type AC/DC adaptor

MECHANICAL SPECIFICATION: DC wire and plug







MODEL	DC PLUG	<mark>X</mark> [mm}	Y [mm]	Polarity
POSC15100A	5.5x2.1mm	5.5	2.1	center positive
POSC15100A-2555	5.5x2.5mm	5.5	2.5	center positive
POSC15100A-1335	3.5x1.3mm	3.5	1.3	center positive
POSC15100A-1740	4.0x1.7mm	4.0	1.7	center positive
POSC15100A-1748	4.8x1.7mm	4.8	1.7	center positive
POSC15100A-CN	5.5x2.1mm	5.5	2.1	center negative
POSC15100A-2555-CN	5.5x2.5mm	5.5	2.5	center negative
POSC15100A-1335-CN	3.5x1.3mm	3.5	1.3	center negative
POSC15100A-1740-CN	4.0x1.7mm	4.0	1.7	center negative
POSC15100A-1748-CN	4.8x1.7mm	4.8	1.7	center negative

1. All parameters NOT specially mentioned are measured at 230VAC input, rated load and 25°C of ambient temperature.

2. Ripple & noise are measured at 20MHz of bandwidth by using a 12" twisted pair-wire terminated with a 0.1µF i 47µF parallel capacitor.

Ripple & Holse are includes set up tolerance, line regulation and load regulation.
Setup and rise time is measured from 0 to 90% rated output voltage.
Power supply is considered as component not indented to apply by end-user. Power supply meets safety and EMC standards however the final equipment with power supply must be re-quality to comply with EMC Directives.