Pulse Counters, electronic



LED Pulse Counters – Codix 520

- Simple programmable pulse counter
- Single channel totaliser



Power supply DC



Front bezel

dimensions



ature range



protection

rating









Menu-driven Operation programming with gloves

Input type

Pulse counter/ Totaliser

Powerful

• Fast count input Input frequency max. 60 kHz

- Robust housing IP 65 protection
- LED display Very bright, 8 mm high
- Simple totalizing and quantity counters
 Single channel count input and reset input

Programmable for positive (PNP) or negative (NPN) switching input pulses Fast count input with an input frequency of max. 60 kHz, can be damped to 30 Hz for mechanical contacts

• Fast start-up time

Detects incoming pulses just 16 ms after being switched on -> so no pulses are lost with a simultaneous motor start-up



User-friendly

Big keys

Can also be operated when using gloves

• Easy to programme

Easy menu-driven programming and operation

Possibility to enter the programming mode during operation, with authentication query

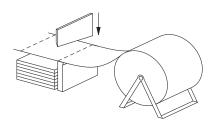
Universal

- Programmable decimal point
 Can be set between 0.0 and 0.000
- Manual or electrical reset
 Tamper-proof, due to lockable reset
 function
- Inputs

As an alternative to the HTL inputs, devices with a 4 ... 30 V DC DC input level are available, for use as parallel displays for PLCs

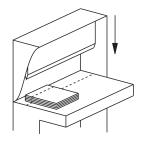
Applications for Pulse Counters/ Totalisers

- Simple count tasks such as quantity and piece counting
- Accessories, OEM equipment or retrofitting to production machines
- Piece counting on die cutters, presses, extruders, woodworking machines, drilling machines, pick-and-place machines, guillotines, special-purpose vehicles etc.

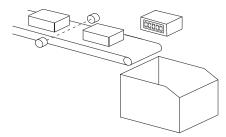


Piece-counting

64



Number of cuts



Piece-counting on conveyor

www.kuebler.com 6/2009

Pulse Counters, electronic



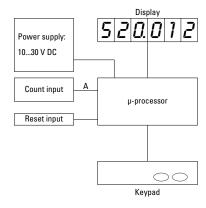
LED Pulse Counters – Codix 520

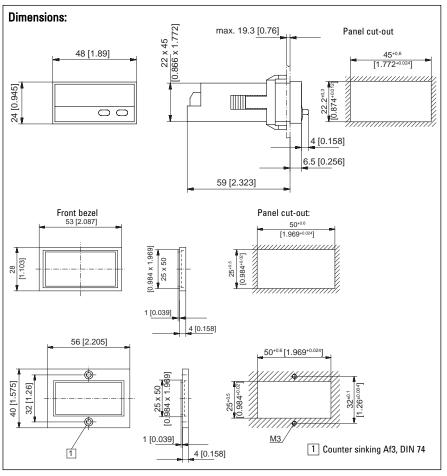
Technical data:

Supply	10 30 V DC,	
voltage:	with reverse polarity protection	
Current consumption:	max. 45 mA	
Display:	6-digit red 7-segment LED;	
	8 mm [0.315"] high	
Data backup:	EEPROM	
Housing:	dimension 48 x 24 mm [1.89 x 0.945"]	
	according to DIN 43 700; RAL 7021, grey	
Polarity of inputs:	programmable, npn or pnp for all inputs	
Input resistance:	approx. 5 kΩ	
Counting frequency:	60 kHz, can be damped to 30 Hz	
Reset time:	5 ms	

Level of inputs:	low:	0 0.2 x U _B [V DC]
	high:	0.6 x U _B 30 V DC
Level of inputs:	low:	0 2 V DC
4 30 V DC version	high:	4 30 V DC
EMC:	Emitted interference EN55011 Class B	
	Immunity to interference: EN61000-6-2	
Ambient temperature:	-20 +65 °C [4 149 °F] at Ub = 1026 V DC -20 +55 °C [4 131 °F] at Ub = >26 30 V DC non-condensing	
Storage temperature:	-25 +70 °C [–13 158 °F]
Protection:	IP 65 front side	
Weight:	approx. 50 g [1.764 oz]	

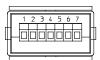
Block diagram:





Connections:

- 1 10 ... 30 V DC
- 2 0 V GND
- 3 INP
- 4 –
- 5 Reset



Delivery specifications:

- 1 Digital display
- 1 Panel mounting clip
- 1 Bezel for screw mounting, panel cut out 50 x 25 mm [1.969 x 0.984"]
- 1 Bezel for clip mounting, panel cut out 50 x 25 mm [1.969 x 0.984"]
- 1 Seal
- 1 Multilingual operating instruction

Order code:

6.520.012.3X0

Input switch level 0 = Standard* A = 4 ... 30 V DC level

* standard stock model